PMEX UPDATE

1.942.45





Entry

1945.22 - 1943.69

The scrip is trading above its 50DMA on 4H chart. The RSI resides at 54.					ip is tradiı
GOLD		SELL		1	GAS

Stoploss

1,953.7

Take Profit

1935.7 - 1922.19

The scrip is trading above its 200DMA. The RSI resides at 47.

-0.16%

PL.	PLATIN	LINA O	SELL				
PLATINUM	PLATIIN	RISK	Entry	Stoploss	Take Profit		
0,000	934.6	-0.66%	939.6 - 937.3	941.89	928.42 - 923.31		

The scrip is trading below its 50DMA. The RSI resides at 51

	COPPER	MESTLO			
		RISK	Entry	Stoploss	Take Profit
	3.69	0.01%	3.719 - 3.7046	3.75	3.6738 - 3.6349

The scrip is trading below its 50DMA. The RSI resides at 40.

	DOW	MERION		
		RISK	Entry	Stoploss
	34,303	0.21%	34395 - 34358	34,545


The scrip is trading below its 50DMA. The RSI resides at 38.



The scrip is trading above its 50DMA on 4H chart. The RSI resides at 53.

1	GAS	051110	9	SELL	SELL		
	GAS	RISK	Entry	Stoploss	Take Profit		
	2.88	-0.17%	2.694 - 2.675	2.74	2.615 - 2.575		

The scrip is trading below its 50DMA. The RSI resides at 59.




The scrip is trading below its 50DMA. The RSI resides at 57.



The scrip is trading above its 50DMA. The RSI resides at 48.9.

The scrip is trading below its 50DMA. The RSI resides at 35.

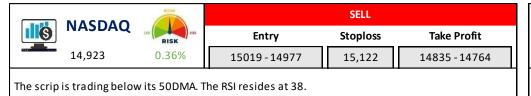


Abbasi and Company (Private) Limited

^{*} The risk meter is the graphical representation of the probability of the success of the trading signal.

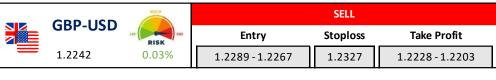
PMEX UPDATE





6000	USD-JPY	HEELE		BUY			
	ו אנ-ענט	RISK	Entry	Stoploss	Take Profit		
	148.38	0.00%	148.14 - 148.26	147.65	148.69 - 149.2		
The scrip is trading above its 50DMA. The RSI resides at 61.							

SELL EUR-USD Entry Stoploss Take Profit 1.0648 -0.04% 1.069 - 1.0678 1.0718 1.0632 - 1.0616 The scrip is trading below its 200DMA. The RSI resides at 34.



The scrip is trading below its 200DMA. The RSI resides at 23.

Major Headlines

Oil climbs with tight supply back in focus

supply outlook after Moscow issued a temporary ban on fuel exports while remaining wary of further rate hikes that could dampen demand.Brent crude futures climbed 32 cents, or extended gains for a second session, trading at \$90.27 a see more...

Gold ends week little changed, clinging to mid \$1,900, despite USD/JPY stands tall near YTD peak, bulls turn cautious amid hawkish Fed

vowed to hike rates until inflation returns to its annual target of 2% — a pledge market followers said could deliver more downside for the yellow metal. Gold's most-active see more...

Dow futures little changed, Scholastic drops 15.3% after-hours

Oil prices rose on Monday as investors focused on a tighter U.S. stock futures were trading in a tight range during Thursday's evening deals, after major benchmark averages extended declines during the regular session as higher Treasury yields sapped risk appetite. By 7:05pm ET (11:05pm 0.3%, to \$93.59 a barrel by 0434 GMT after settling 3 cents GMT) Dow Jones Futures, S&P 500 Futures and Nasdaq 100 lower on Friday. U.S. West Texas Intermediate crude futures Futures were each trading in a range of 0.1%. In extended deals, Scholastic Corp (NASDAQ:SCHL) shed see more...

intervention fears

Gold hit a one-week low Thursday after the Federal Reserve The USD/JPY pair touches a fresh high since November 2022 during the Asian session on Monday, albeit struggles to capitalize on the modest uptick beyond mid-148.00s. Speculations that Japanese authorities will intervene see more...

EUR/USD Price Analysis: Languishes near multi-month low, setup favours bearish traders

The EUR/USD pair kicks off the new week on a subdued note and oscillates in a narrow trading band, around mid-1.0600s through the Asian session. Spot prices, meanwhile, remain well within the striking distance of the lowest level since March touched last Friday and seem vulnerable to prolonging the downward trajectory witnessed over the past see more...

GBP/USD consolidates in a range below mid-1.2200s, seems vulnerable near multi-month low

The GBP/USD pair is seen oscillating in a narrow trading band during the Asian session on Monday and consolidating its recent losses to the lowest level since late March touched last week. Spot prices currently trade just below see more...

Abbasiand Company (Private) Limited

^{*} The risk meter is the graphical representation of the probability of the success of the trading signal.

ECONOMIC CALENDAR



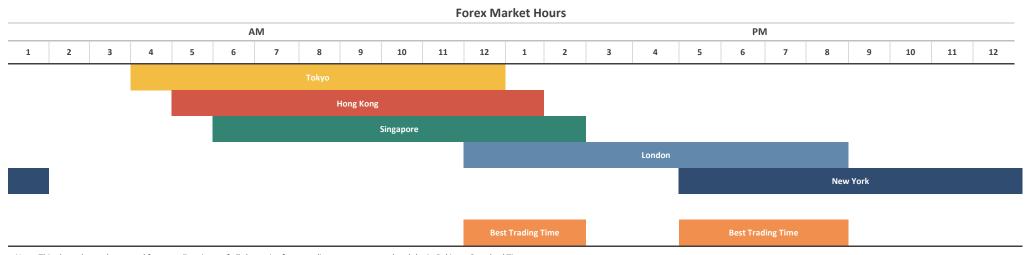
Event	Dates	Time	Currency	Importance	Actual	Forecast	Previous
Building Permits	26-Sep-23	5:00 PM	USD	High Volatility		1.543M	1.443M
CB Consumer Confidence (Sep)	26-Sep-23	7:00 PM	USD	High Volatility		105.6	106.1
New Home Sales (Aug)	26-Sep-23	7:00 PM	USD	High Volatility		700K	714K
Core Durable Goods Orders (MoM) (Aug)	27-Sep-23	5:30 PM	USD	High Volatility		0.20%	0.50%
Crude Oil Inventories	27-Sep-23	7:30 PM	USD	High Volatility			-2.135M
GDP (QoQ) (Q2)	28-Sep-23	5:30 PM	USD	High Volatility		2.20%	2.00%
Initial Jobless Claims	28-Sep-23	5:30 PM	USD	High Volatility		217K	201K
Pending Home Sales (MoM) (Aug)	28-Sep-23	7:00 PM	USD	High Volatility		0.30%	0.90%
Fed Chair Powell Speaks	29-Sep-23	1:00 AM	USD	High Volatility			
GDP (QoQ) (Q2)	29-Sep-23	11:00 AM	GBP	High Volatility		0.20%	0.10%
GDP (YoY) (Q2)	29-Sep-23	11:00 AM	GBP	High Volatility		0.40%	0.20%
CPI (YoY) (Sep)	29-Sep-23	2:00 PM	EUR	High Volatility		4.60%	5.20%
Core PCE Price Index (YoY) (Aug)	29-Sep-23	5:30 PM	USD	High Volatility		3.90%	4.20%
Core PCE Price Index (MoM) (Aug)	29-Sep-23	5:30 PM	USD	High Volatility		0.20%	0.20%

Source: Investing.com

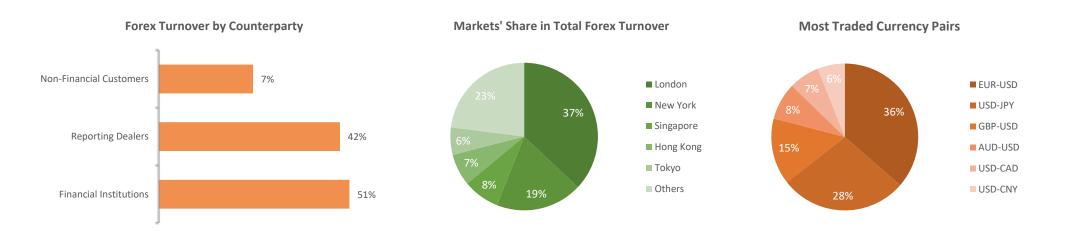
Abbasiand Company (Private) Limited

FOREX MARKETS' STATISTICS





Note: This chart shows the normal forex trading times of all the major forex trading centers across the globe in Pakistan Standard Time.



Sources: ACPL Research, Forexmarkethours, Dailyfx, Ig

Abbasiand Company (Private) Limited 4

DISCLAIMER

This report has been prepared by Abbasi and Company (Private) Limited and is provided for information purposes only. Abbasi and Company (Private) Limited (ACPL) is engaged in brokerage business of commodities futures in Pakistan and to provide the trading/execution facility on Pakistan Mercantile Exchange (PMEX). There is risk of loss in trading in derivatives (futures). The author, directors and other employees of Abbasi and Company (Private) Limited and its affiliates cannot be held responsible for any loss in trading. Futures; futures on margin carries a high level of risk and may not be suitable for all investors. The high degree of leverage can work against the investor/ traders. Before deciding to invest in Commodity derivatives, you should carefully consider your investment objectives, level of experience, and risk appetite. The possibility exists that you could sustain a loss of some or all of your initial investment and therefore you should not invest money that you cannot afford to lose. You should be aware of all the risks associated with futures trading in commodities and other financial products. We take no responsibility for any loss made in investment on any instruments through us. In any event Abbasi and Company (Private) Limited, its affiliates, agents will not be liable to anyone for any decision made or action taken for investment/ trading. Abbasi and Company (Private) Limited, its affiliates, directors and employees cannot be held responsible for any loss in trading due to any problem in connectivity; failure of system; technical problem in the software or any other reason whatever. All the reports/ recommendations/ trading calls/ opinions are advisory in nature and contains the opinions of the author, which are not to be construed as investment advices. The author, directors and other employees of Abbasi and Company (Private) Limited and its affiliates cannot be held responsible for the accuracy of the information presented herein or for the results of the positions taken based on the opinions expressed in the reports/ views from Abbasi and Company (Private) Limited. All the views/ recommendations/ trading calls and opinions are based on the information, which are believed to be accurate and no assurance can be given for the accuracy of these information.

Derivatives trading involve substantial risk. The valuation of the underlying may fluctuate, and as a result, clients may lose their entire original investment. In no event should the content of this research report be construed as an express or an implied promise, guarantee or implication by, or from, Abbasi and Company (Private) Limited that you will profit or that losses can, or will be, limited in any manner whatsoever. Past results are no indication of future performance. The information provided in this report is intended solely for informative purposes and is obtained from sources believed to be reliable. Information is in no way guaranteed. No guaranteed of any kind is implied or possible where projections of future conditions are attempted. Investments in securities market are subject to market risks, read all the related documents carefully before investing.

All rights reserved by Abbasi and Company (Private) Limited. This report or any portion hereof may not be reproduced, distributed, or published by any person for any purpose whatsoever. Nor can it be sent to a third party without prior consent of Abbasi and Company (Private) Limited. Action could be taken for unauthorized reproduction, distribution, or publication.

The research analyst, primarily involved in the preparation of this report, certifies that (1) the views expressed in this report accurately reflect his/her personal views about the subject commodity/index /currency pair and (2) no part of his/her compensation was, is or will be directly or indirectly related to the specific recommendations or views expressed in this report.

DISCLOSURE

Following exchange rates are used to convert investment and profit values:

USD/PKR: 291.76 JPY/PKR: 1.97

To arrive at our Target Price, Abbasi & Company (Private) Limited uses following methods:

- Technical Analysis
- Fundamental Analysis

Furthermore, profit and returns are inclusive of all expenses including PMEX Fee, ACPL Fee & Sales Tax

RESEARCH DISSEMINATION POLICY

Abbasi & Company (Private) Limited endeavors to make all reasonable efforts to disseminate research to all eligible clients in a timely manner through either physical or electronic distribution such as email, fax mail etc. Nevertheless, all clients may not receive the material at the same time.

PREPARED BY

Haroon Abdul Razzaq Phone: (+92) 42 38302028 Ext: 116

Email: haroon@abbasiandcompany.com

RESEARCH DEPARTMENT

6 - Shadman, Lahore Phone: (+92) 42 38302028; Ext: 116, 117 Email: research@abbasiandcompany.com web: www.abbasiandcompany.com

HEAD OFFICE

6 - Shadman, Lahore Phone: (+92) 42 38302028 Email: support@abbasiandcompany.com

web: www.abbasiandcompany.com